Influenza, RSV and Other Respiratory Viruses Surveillance Report Week 10 2024 (4th – 10th March 2024)











This report presents data on the epidemiology of influenza, respiratory syncytial virus (RSV) and other respiratory viruses (ORVs). For further information on the epidemiology of COVID-19, please refer to COVID-19 surveillance reports. Data for this report were extracted on 11/03/2024.

Summary Week 10 2024

Most indicators of influenza activity continued to decrease during week 10 2024 and were at low to moderate levels. Influenza A viruses have predominated this season, with A(H3) and A(H1)pdm09 viruses co-circulating. Influenza B viruses are detected at lower levels with a slight increase in overall proportions in recent weeks.

- <u>Influenza-like illness (ILI)</u>: The sentinel GP influenza-like illness (ILI) consultation rate was 7.7/100,000 population during week 10 2024, which is below the Irish baseline threshold (18.1/100,000). ILI age specific rates were below the age specific baseline for all age groups during week 10 2024.
- National Virus Reference Laboratory (NVRL): Of 95 sentinel GP ARI specimens tested and reported by the NVRL during week 10 2024, 7 (7.4%) were positive for influenza (three A(H3), two A(H1)pdm09 and two influenza B), one (1.1%) for RSV, three (3.2%) for SARS-CoV-2, and 16 (16.8%) for rhino/enterovirus. Sentinel GP ARI influenza positivity was below the 10% threshold for the first time since week 49 2023.
- Of 189 non-sentinel respiratory specimens tested and reported by the NVRL during week 10 2024, 23 (12.2%) were positive for influenza (18 A(H3), two A(H1)pdm09, one A (not subtyped) and two influenza B), six (3.2%) for SARS-CoV-2, none for RSV and 17 (9.0%) for rhino/enterovirus.
- GP Out of hours (OOHs): Cough calls comprised 20.7% (2856/13826) of all reported GP OOHs calls during week 10 2024 (above the baseline threshold of 10.8%); 37.7% (1076/2856) of cough calls were in those aged 0-4 years. Flu calls comprised 1.3% (174/13826) of all calls in week 10 2024, which is below the baseline threshold level (2.3%).
- <u>Influenza notifications</u>: 359 laboratory confirmed influenza cases were notified during week 10 2024: 33 A(H3), 15 A(H1)pdm09, 240 A (not subtyped) and 71 B. This is a decrease compared to 566 cases notified during week 9 2024. The highest burden of notifications occurred in those aged 65 years and older at 31.2% (112/359) of all influenza notifications in week 10 2024.
- RSV notifications: Low numbers of sporadic RSV cases continue to be notified each week.
- <u>Hospitalisations:</u> 92 laboratory confirmed influenza hospitalised cases (four A(H3), three A(H1)pdm09, 64 A (not subtyped) and 21 B) were notified in week 10, a decrease compared to 139 in week 9 2024. During the 2023/2024 season to date, 3,575 laboratory confirmed influenza hospital inpatients were reported: 325 A(H3), 122 A(H1)pdm09, 2,896 A (not subtyped), 230 B and two A and B coinfections. RSV hospitalisations remained at low levels during week 10 2024, with only sporadic cases notified. For the 2023/2024 season to date, 3,240 RSV hospitalisations were reported.
- <u>Intensive care admissions:</u> There was one laboratory confirmed influenza case (influenza A) admitted to intensive care unit (ICU) and notified to HPSC during week 10 2024. For the season to date, 103 influenza ICU cases (26 A(H3), 15 A(H1)pdm09, 60 A (not subtyped) and two influenza B) have been notified.
- Mortality: There were no deaths in notified influenza cases reported to HPSC during week 10 2024. For the season to date, 147 deaths were reported 36 A(H3), 12 A(H1)pdm09 and 99 A (not-subtyped).
- <u>Outbreaks:</u> During week 10 2024, six influenza A outbreaks (three in nursing homes (one A(H3) and two A(not subtyped)) and three in acute hospitals (influenza A (not subtyped)) and one ARI (human metapneumovirus) outbreak in a nursing home were reported to HPSC.
- <u>International</u>: In the EU/EEA during week 9 2024, influenza activity remained at high levels, but appears to be decreasing across the region. RSV continues to circulate but has declined in recent weeks.

1. GP consultations for influenza-like illness - GP sentinel surveillance system

- During week 10 2024, 64 sentinel GP influenza-like illness (ILI) consultations were reported from the Irish sentinel GP network, corresponding to an ILI consultation rate of 7.7 per 100,000 population which is below the sentinel GP ILI baseline threshold (18.1/100,000 population) and below expected levels this season. This is compared to an updated rate of 5.9 per 100,000 population during week 9 2024 (Figure 1).
- Of the 98 GP practices in the Irish sentinel GP network, 91 reported clinical consultation data (including data on non-respiratory clinical consultations) during week 10 2024 and 35 practices reported ILI consultations.
- Age specific ILI consultation rates were below the age specific baseline thresholds in all age groups during week 10 2024 (Figure 2, Table 1).
- The Irish sentinel baseline ILI threshold for the 2023/2024 influenza season is 18.1 per 100,000 population. ILI rates above this baseline threshold combined with sentinel GP influenza positivity >10% indicate the likelihood that influenza is circulating in the community. The Moving Epidemic Method (MEM) is used to calculate thresholds for GP ILI consultations in a standardised approach across Europe. The baseline ILI threshold (18.1/100,000 population), low (57.5/100,000 population), medium (86.5/100,000 population) and high (103.6/100,000 population) intensity ILI thresholds are shown in Figure 1. The age specific baseline threshold for those aged <15 is 17.1/100,000, for those aged 15-64 is 12.6/100,000 and for those aged ≥65 years is 11.6/100,000.

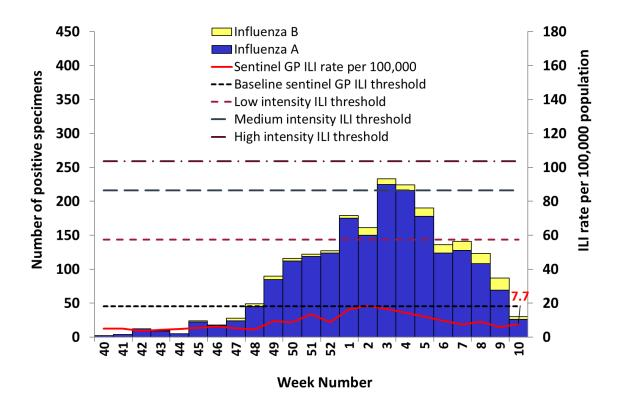
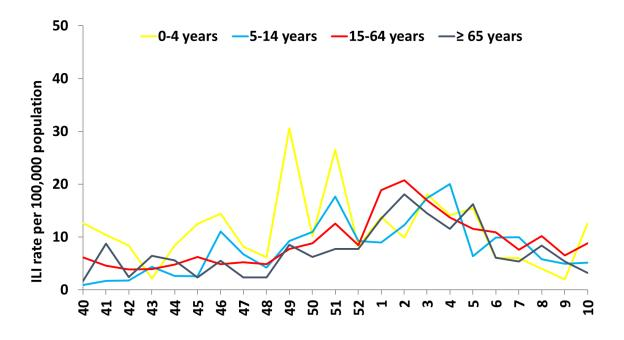


Figure 1: Sentinel GP Influenza-like illness (ILI) consultation rates per 100,000 population, baseline, low, medium and high intensity ILI thresholds and number of positive influenza A and B specimens tested by the NVRL, by influenza week for the 2023/2024 season. Source: ICGP and NVRL

Influenza Surveillance Report Page 2 of 27 14/03/2024



Week of Consultation

Figure 2: Age specific sentinel GP **ILI consultation** rate per 100,000 population by week (week 40 2023 to week 10 2024). *Source: ICGP*.

Table 1: Age specific sentinel GP **ILI consultation** rate per 100,000 population by week (week 40 2023 to week 10 2024), colour coded by sentinel GP ILI age specific Moving Epidemic Method (MEM) threshold levels. *Source: ICGP.*

MEM TI	nresh	old L	evels.	;	В	elow	Baseli	ine	ı	.ow		M	oder	ate		Hi	gh		Ex	trac	ordin	ary	
										20	023/202	4											
Age group (years)	40	41	42	43	44	45	46	47	48	49	50	51	52	1	2	3	4	5	6	7	8	9	10
All Ages	5.1	5.1	3.6	4.3	4.8	5.5	6.4	5.2	4.5	9.4	8.8	13.5	8.9	16.4	18.5	16.7	14.4	12.1	9.7	7.5	9.0	5.9	7.7
<15 yrs	4.0	4.0	3.4	3.4	4.0	5.1	11.2	6.7	4.4	14.4	10.0	18.8	8.3	9.6	10.7	16.4	17.0	8.4	8.1	8.2	4.9	3.8	6.8
15-64 yrs	6.1	4.6	3.9	3.9	4.8	6.2	4.9	5.2	4.9	7.7	8.8	12.6	8.4	18.9	20.7	17.0	13.7	11.6	10.9	7.6	10.2	6.5	8.8
≥65 yrs	1.6	8.7	2.4	6.4	5.6	2.4	5.5	2.3	2.3	8.5	6.2	7.8	7.8	13.5	18.1	14.5	11.5	16.2	6.1	5.4	8.4	5.3	3.2
Reporting practices (N=98)	92	94	92	90	92	93	94	96	95	96	95	97	97	96	95	94	93	97	96	97	96	96	91

2. Influenza and Other Respiratory Virus Detections - NVRL

The data reported in this section for the 2023/2024 influenza season refers to sentinel GP ARI and non-sentinel respiratory specimens routinely tested for influenza, SARS-CoV-2, respiratory syncytial virus (RSV), adenovirus, parainfluenza virus types 1-4 (PIV-1-4), human metapneumovirus (hMPV) and rhino/enteroviruses by the National Virus Reference Laboratory (NVRL) (Tables 2 & 3, Figure 3a, 3b, 4).

- A lag time with testing and reporting is noted for the most recent surveillance week.
- During week 10 2024, of 95 sentinel GP ARI specimens tested and reported by the NVRL, 7 (7.4%) were positive for influenza (three A(H3), two A(H1)pdm09 and two B), one (1.1%) for RSV, three (3.2%) for SARS-CoV-2, and 16 (16.8%) for rhino/enterovirus. Sentinel GP ARI influenza positivity has decreased below the 10% positivity threshold for the first time since week 49 2023.
- In comparison during week 9 2024, of 140 sentinel GP ARI specimens tested and reported by the NVRL, 33 (23.6%) were positive for influenza (17 A(H3) and five A(H1)pdm09) and 11 B), one (0.7%) for RSV, three (2.1%) for SARS-CoV-2, and 19 (13.6%) for rhino/enterovirus.
- For the 2023/2024 season to date (week 40 2023 to week 10 2024), of 3,549 sentinel GP ARI specimens tested and reported by the NVRL, 719 (20.3%) were positive for influenza (416 A(H3), 180 A(H1)pdm09, 39 A (not subtyped) and 84 influenza B), 259 (7.3%) for RSV, 221 (6.2%) for SARS-CoV-2, and 533 (15.0%) for rhino/enterovirus (Table 4).
- During week 10 2024, of 189 non-sentinel respiratory specimens tested and reported by the NVRL, 23 (12.2%) were positive for influenza (18 A(H3), two A(H1)pdm09, one A (not subtyped) and two influenza B), six (3.2%) for SARS-CoV-2, none for RSV and 17 (9.0%) for rhino/enterovirus.
- During week 9 2024, of 244 non-sentinel respiratory specimens tested, 54 (22.1%) were positive for influenza (30 A(H3), 11 A(H1)pdm09, six A (not subtyped), and seven B), eight (3.3%) for SARS-CoV-2, none for RSV, and 20 (8.2%) for rhino/enterovirus (Figure 3b).
- For the 2023/2024 season to date (week 40 2023 to week 10 2024), of 5,826 non-sentinel respiratory specimens tested and reported by the NVRL, 1,392 (23.9%) were positive for influenza (935 A(H3), 354 A(H1)pdm09, 55 A (not subtyped) and 48 influenza B), 277 (4.8%) for RSV, 391 (6.7%) for SARS-CoV-2, and 530 (9.1%) for rhino/enterovirus (Table 5).
- Other respiratory viruses (ORVs) are being detected at lower levels (Figure 3a and 3b).
- Of 2,063 sentinel GP ARI specimens and non-sentinel specimens positive for influenza and reported by the NVRL during the 2023/2024 season, 126 (6.1%) were coinfected with other viruses.

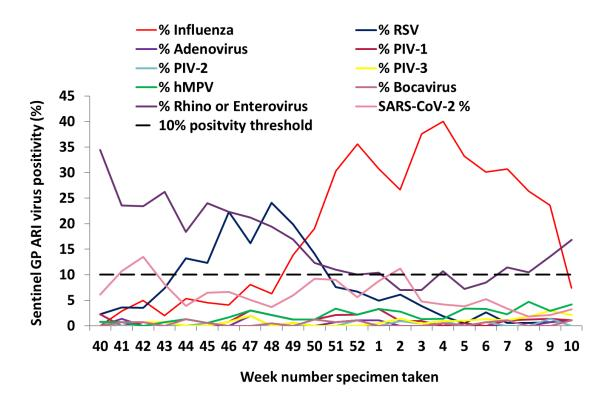


Figure 3a: Percentage positive results for **sentinel GP ARI** specimens tested by the NVRL for influenza, SARS-CoV-2, RSV and other respiratory viruses by week specimen was taken for the 2023/2024 season. *Source: NVRL*

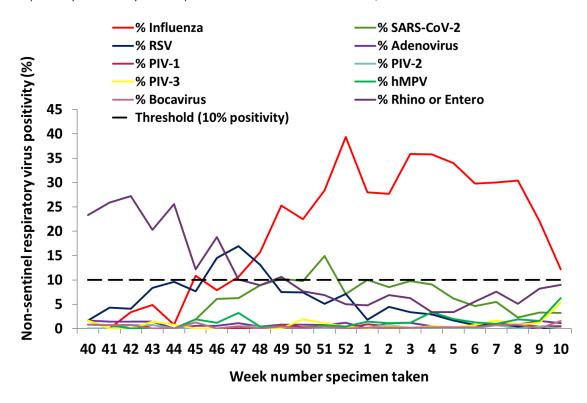


Figure 3b: Percentage positive results for **non-sentinel respiratory** specimens tested by the NVRL for influenza, SARS-CoV-2, RSV and other respiratory viruses by week specimen was taken for the 2023/2024 season. *Source: NVRL*

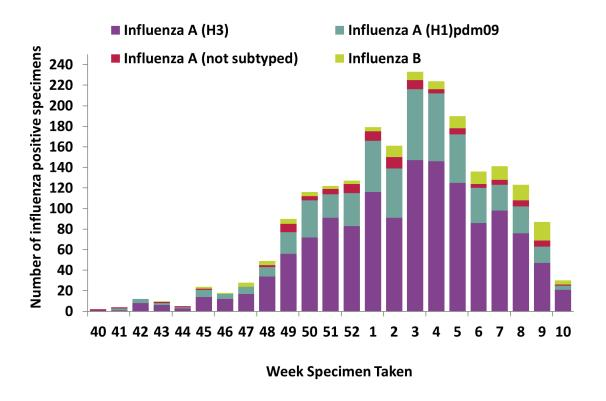


Figure 4: Number of positive **influenza** specimens (from sentinel GP ARI and non-sentinel respiratory sources) tested by the NVRL by influenza type/subtype and by week specimen was taken for the 2023/2024 season. *Source:* NVRL

Table 2: Number of sentinel GP ARI and non-sentinel respiratory specimens tested by the NVRL and positive **influenza** results, overall and by influenza type and subtype, for week 9 and week 10 2024, and the 2023/2024 Season. *Source:* NVRL

			Number			Influ	ienza A		Influenza B			
Surveillance period	Specimen type	Total tested	influenza positive	% Influenza positive	A(H1)pdm09	A(H3)	A (not subtyped)	Total influenza A	B (unspecified)	B Victoria lineage	B Yamagata lineage	Total influenza B
	Sentinel GP ARI	95	7	7.4	2	3	0	5	2	0	0	2
Week 10 2024	Non-sentinel respiratory	189	23	12.2	2	18	1	21	2	0	0	2
	Total	284	30	10.6	4	21	1	26	4	0	0	4
	Sentinel GP ARI	140	33	23.6	5	17	0	22	11	0	0	11
Week 9 2024	Non-sentinel respiratory	244	54	22.1	11	30	6	47	6	1	0	7
	Total	384	87	22.7	16	47	6	69	17	1	0	18
	Sentinel GP ARI	3549	719	20.3	180	416	39	635	84	0	0	84
	Non-sentinel respiratory	5826	1392	23.9	354	935	55	1344	35	13	0	48
	Total	9375	2111	22.5	534	1351	94	1979	119	13	0	132

Table 3: Number of sentinel GP ARI and non-sentinel respiratory specimens tested by the NVRL and positive **RSV** results, overall and by RSV type, for week 9 and week 10 2024, and the 2023/2024 Season. *Source: NVRL*

Surveillance period	Specimen type	Total tested	Number RSV positive	% RSV positive	RSV A	RSV B	RSV (unspecified)
	Sentinel GP ARI	95	1	1.1	1	0	0
Week 10 2024	Non-sentinel	189	0	0.0	0	0	0
	Total	284	1	0.4	1	0	0
	Sentinel GP ARI	140	1	0.7	1	0	0
Week 9 2024	Non-sentinel	244	0	0.0	0	0	0
	Total	384	1	0.3	1	0	0
	Sentinel GP ILI/ARI	3549	259	7.3	194	65	0
2023/2024	Non-sentinel	5826	277	4.8	214	63	0
	Total	9375	536	5.7	408	128	0

Table 4: Number and percentage positive sentinel GP ARI specimens by **respiratory virus**, week 9 and week 10 2024, and the 2023/2024 season. *Source: NVRL*

Virus	Week 10 20	24 (N=95)	Week 9 202	24 (N=140)	2023/2024 (N=3549)		
Viius	Total positive	% positive	Total positive	% positive	Total positive	% positive	
SARS-CoV-2	3	3.2	3	2.1	221	6.2	
Influenza virus	7	7.4	33	23.6	719	20.3	
Respiratory Syncytial Virus (RSV)	1	1.1	1	0.7	259	7.3	
Rhino/enterovirus	16	16.8	19	13.6	533	15.0	
Adenovirus	1	1.1	1	0.7	12	0.3	
Bocavirus	1	1.1	0	0.0	14	0.4	
Human metapneumovirus (hMPV)	4	4.2	4	2.9	75	2.1	
Parainfluenza virus type 1 (PIV-1)	1	1.1	2	1.4	40	1.1	
Parainfluenza virus type 2 (PIV-2)	0	0.0	2	1.4	11	0.3	
Parainfluenza virus type 3 (PIV-3)	2	2.1	4	2.9	29	0.8	
Parainfluenza virus type 4 (PIV-4)	0	0.0	1	0.7	42	1.2	

Table 5: Number and percentage positive non-sentinel respiratory specimens, by **respiratory virus**, week 9 and week 10 2024, and the 2023/2024 season. *Source: NVRL*

Virus	Week 10 20	024 (N=189)	Week 9 20	24 (N=244)	2023/2024	4 (N=5826)
Virus	Total positive	% positive	Total positive	% positive	Total positive	% positive
SARS-CoV-2	6	3.2	8	3.3	391	6.7
Influenza virus	23	12.2	54	22.1	1392	23.9
Respiratory Syncytial Virus (RSV)	0	0.0	0	0.0	277	4.8
Rhino/enterovirus	17	9.0	20	8.2	530	9.1
Adenovirus	2	1.1	4	1.6	47	0.8
Bocavirus	3	1.6	0	0.0	21	0.4
Human metapneumovirus (hMPV)	12	6.3	4	1.6	81	1.4
Parainfluenza virus type 1 (PIV-1)	1	0.5	1	0.4	20	1.4
Parainfluenza virus type 2 (PIV-2)	0	0.0	1	0.4	12	0.2
Parainfluenza virus type 3 (PIV-3)	10	5.3	3	1.2	45	0.8
Parainfluenza virus type 4 (PIV-4)	0	0.0	0	0.0	26	0.4

3. Influenza genetic characterisation data

- The National Virus Reference Laboratory (NVRL) conducted genetic characterisation on 84 influenza positive cases detected between week 40 2023 and week 2 2024. This included 70 non-sentinel respiratory samples and 14 sentinel GP ARI samples. Of these, 55 were positive for influenza A(H3), 26 A(H1)pdm09 and three influenza B/Victoria viruses.
- Globally, all A(H1N1)pdm09 viruses detected recently descend from the 6B.1A.5a clade and therefore, new nomenclature has been introduced which drops the prefix 6B.1A. Clade 5a has split into two antigenically distinct clusters: Clade 5a.1 carries amino acid substitutions D187A, Q189E and is represented by the northern hemisphere 2020-2021 vaccine virus A/Guangdong-Maonan/SWL1536/2019 and Clade 5a.2 viruses carries amino acid substitutions K130N, N156K, A187D, L161I and V250A and is represented by the 2021/2022 and2022/2023 northern hemisphere and 2021/2022 southern hemisphere vaccine virus A/Victoria/2570/2019.
- In Ireland the hemagglutinin genes of influenza A(H1)pdm09 viruses characterised (n=26) since week 40 2022 were all attributed to clade 5a.2a of which 13 (50%) was represented by A/Sydney/5/2021 and 13 (50%) of which clustered with 5a.2a.1 virus represented by AH1/Wisconsin/67/2022 virus.

 A/Sydney/5/2021 group carries the same amino acid substitutions as the A/Victoria/2570/2019 group but with additional HA1 K54Q, D94N, A186T, Q189E, E224A, R259K, T261A and K308R substitutions and AH1/Wisconsin/67/2022 carrying P137S, K142R, D260E and T277A substitutions in the haemagglutinin.
- Globally recent antigenic analysis of viruses collected post-September 2023 found most viruses within subclades 5a.2a and 5a.2a.1 were effectively inhibited by post-ferret antisera raised against the 2024 Southern Hemisphere and 2023/2024 Northern Hemisphere influenza vaccine strains. This includes all Irish influenza A(H1)pdm09 viruses sequenced, which fall into these subclades, indicating that these strains are well protected by the current influenza vaccines for both the Southern and Northern Hemisphere seasons.
- Worldwide, all A(H3) viruses detected recently belong to clade 3C.2a1b.2a which has split into two clades, 3C.2a1b.2a.1 and 3C.2a1b.2a.2. The new nomenclature drops the prefix 3C.2a1b.2a, renaming these clades as 1 and 2. In particular, clade 2 has evolved further into clade 2a carrying Y159N, T160I (-CHO), L164Q, N171K, S186D, D190N, P198S with an additional H156S amino acid substitution and represented by A/Darwin/9/2021 virus which was recommended for use 2022/2023 northern hemisphere vaccine composition. Clade 2a viruses have further evolved into subclades 2a.1, 2a.2, and 2a.3. In particular clades 2a.3a and 2a.3a.1 have been circulating in Europe since the beginning of this year's influenza season. 2a.3a viruses carry an amino acid substitution E50K and is represented by A/Finland/402/2023 virus, while 2a.3a.1 virus carry additional I140K, I223V amino acid substitutions and are represented by the A/Thailand/8/2022 virus.

- Among the A(H3) viruses n=55 characterised in Ireland up to week 2 2024, all were attributed to clade 2a.3a.1, represented by the A/Thailand/8/2022 virus and contained the signature amino acid substitutions characterised by this clade. The 2023/2024 Northern Hemisphere influenza vaccine strains effectively recognized many clade 2 viruses but showed reduced effectiveness against viruses with HA genes from subclades 2a.3a.1 such as A/Thailand/8/2022 virus which were observed in Ireland.
- In recent months, the influenza B/Victoria virus landscape has primarily consisted of viruses from clade V1A.3a.2, characterised by a set of signature amino acid substitutions and represented by the B/Austria/1359417/2021 virus the recommended vaccine virus for Northern and southern hemisphere. Additionally, there have been several notable subclades of the influenza B virus, each identified by unique amino acid substitutions that contribute to the genetic diversity of the virus, such as the B/Connecticut/01/2021, B/Catalonia/2279261NS/2023, and B/Moldova/2030521/2023 viruses.
- In Ireland, all three characterised influenza B/Victoria viruses up to week 48 were classified under clade V1A.3a.2, represented by B/Catalonia/2279261NS/2023 virus and characterised by its key amino acid substitutions of D197E and E183K. Antigenic analysis showed that the ferret antisera produced for the B/Austria/1359417/2021-like vaccines, designed for the 2024 Southern Hemisphere and the 2023/2024 Northern Hemisphere influenza seasons, effectively neutralized these V1A.3a.2 subclade viruses, confirming the vaccine's protection against these currently circulating strains.
- Genetic characterisation suggests that the current vaccine will protect against the influenza A(H1)pdm09 viruses circulating in Ireland, however there may be reduced effectiveness against A(H3) viruses.

4. GP Out-Of-Hours Surveillance

National data on calls to GP Out-of-Hours services in Ireland are collated by HPSC. Five out of 14 Out-of-Hours GP services currently participate in this programme. Records of calls with clinical symptoms self-reported as 'flu' or 'cough' are included in the analysis. This information may act as an early indicator of circulation of influenza viruses, SARS-CoV-2, or other respiratory viruses.

- All five participating GP OOH services provided data for week 10 2024.
- Out of a total of 13,826 calls made to the participating GP OOHs in week 10 2024:
 - 2,856 (20.7%) were for self-reported 'cough', which is above the baseline threshold of 10.8% for cough calls and is stable compared to the percentage of cough calls (20.1%) reported in week 10 2024 (Figures 5 and 6). The greatest burden of cough calls was in those aged 0-4 years at 37.7% (1076/2856).
 - o 174 (1.3%) were for self-reported 'flu', which is below the baseline threshold of 2.3% for 'flu' calls (Figures 7 and 8). This is a decrease compared to 1.6% 'flu' calls made in week 9.

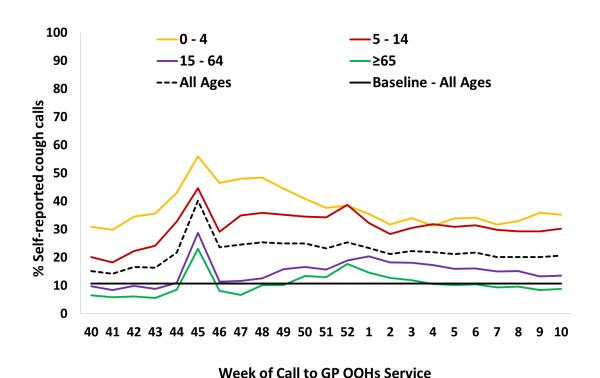
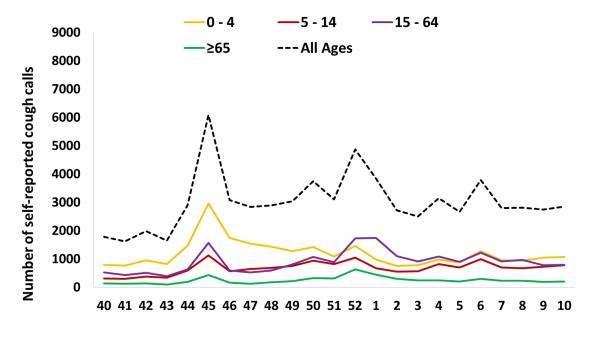


Figure 5: Percentage of self-reported **COUGH** calls for all ages and by age group as a proportion of total calls to GP Out-of-Hours services by week of call for the 2023/2024 season. The baseline % cough calls for all ages calculated using the MEM method on historic data is shown. *Source: GP Out-Of-Hours services in Ireland (collated by HSE & ICGP).*

14/03/2024



Week of Call to GP OOHs Service

Figure 6: Number of self-reported **COUGH** calls for all ages and by age group to GP Out-of-Hours services by week of call for the 2023/2024 season. *Source: GP Out-Of-Hours services in Ireland (collated by HSE & ICGP).*

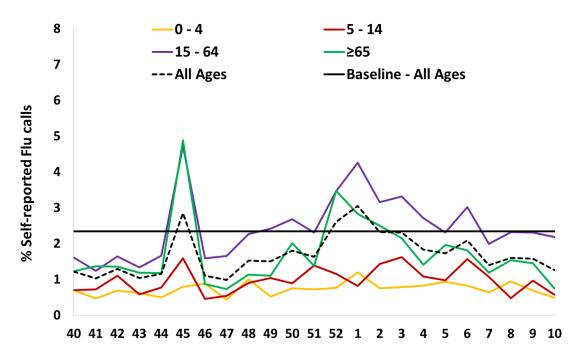
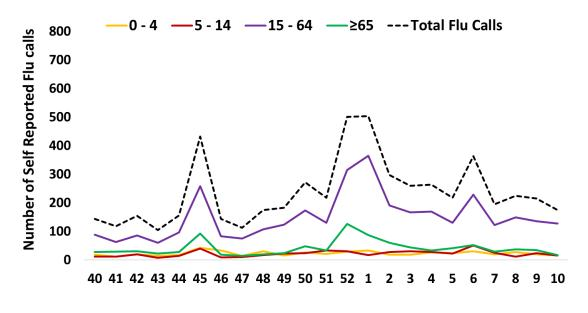


Figure 7: Percentage of self-reported **FLU** calls for all ages and by age group as a proportion of total calls to GP Out-of-Hours services by week of call for the 2023/2024 season. The baseline % flu calls for all ages calculated using the MEM method on historic data is shown. *Source: GP Out-Of-Hours services in Ireland (collated by HSE & ICGP)*

Week of Call to GP OOHs Service



Week of Flu Call to GP OOHs Service

Figure 8: Number of self-reported **FLU** calls for all ages and by age group to GP Out-of-Hours services by week of call for the 2023/2024 season. *Source: GP Out-Of-Hours services in Ireland (collated by HSE & ICGP).*

5. Influenza & RSV notifications

Influenza and RSV case notifications are reported on Ireland's Computerised Infectious Disease Reporting System (CIDR), including all laboratory-confirmed influenza/RSV specimens reported from all laboratories testing for influenza/RSV. Influenza and RSV notifications are reported in the Weekly Infectious Disease Report for Ireland.

- 359 laboratory confirmed influenza cases were notified during week 10 2024 (Table 6); corresponding to an overall notification rate of 7.0/100,000 population: 33 A(H3), 15 A(H1)pdm09, 240 A (not subtyped) and 71 B. This is a decrease compared to 566 cases notified during week 9 2024 (Figure 10).
- 14,365 laboratory confirmed influenza cases were notified for the 2023/2024 season to date (week 40 2023 to week 10 2024): 1,614 A(H3), 645 A(H1)pdm09, 11,127 A (not subtyped), 970 B and eight influenza coinfections.
- Notification rates decreased among all age groups during week 10 2024 (Figure 11). Age specific influenza notification rates were highest in the 65 years and older age group at 14.4/100,000 population, followed by the 0-4 years age group at 13.5/100,000 during week 10 2024.
- The greatest burden of notifications occurred in those aged 65 years and older at 31.2% (112/359) of all influenza notifications in week 10 2024.
- Influenza notifications were highest in the Dublin and North East health region accounting for 31.5% of all notifications (113/359) and a notification rate of 9.5/100,000 population (Table 6) during week 10 2024.
- RSV notifications continued to decline with 14 cases notified during week 10 2024, compared to 26 cases during week 9 2024 (Figure 12).
- 7,678 RSV notifications have been reported for the 2023/2024 season to date.
- Age specific notification rates for RSV are low in all age groups (Figure 13).
- RSV notification rates were low across all regions (Table 7).

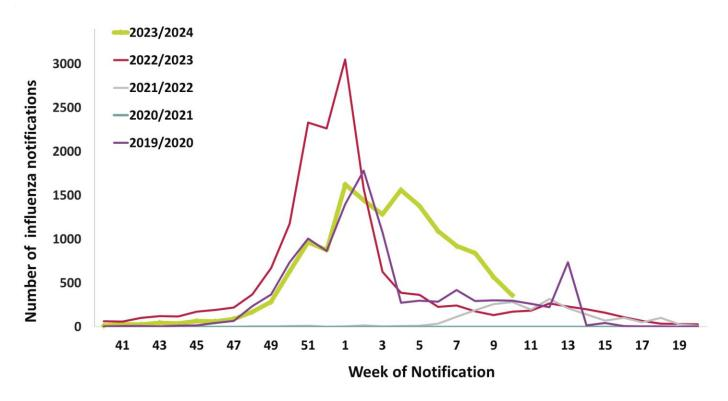


Figure 9: Number of laboratory confirmed **Influenza** notifications to HPSC by week of notification, 2019/2020 to 2023/2024 seasons. *Source: Ireland's Computerised Infectious Disease Reporting System*

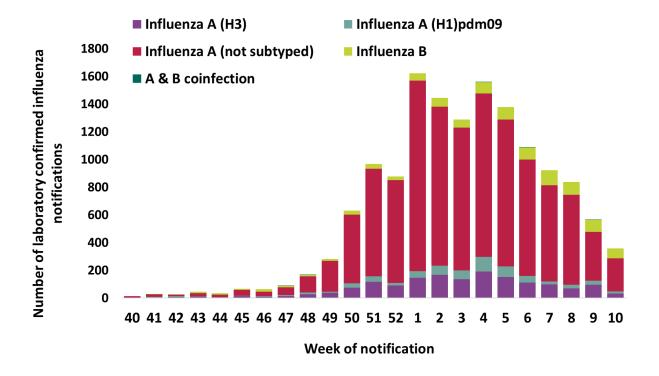


Figure 10: Number of laboratory confirmed **influenza** notifications by influenza type/subtype and week for the 2023/2024 season. *Source: Ireland's Computerised Infectious Disease Reporting System*

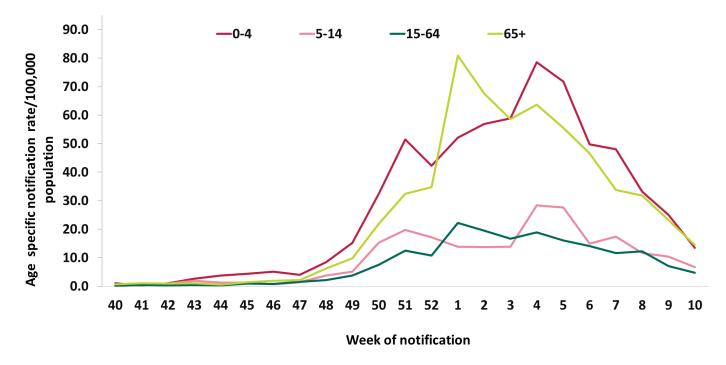


Figure 11: Age specific rates/100,000 population of laboratory confirmed **influenza** notifications to HPSC by week of notification for the 2023/2024 season. *Source: Ireland's Computerised Infectious Disease Reporting System.*

Table 6: Number and rate per 100,000 population of laboratory confirmed **influenza** notifications by HSE Health Region for week 10 2024 and the 2023/2024 season to date. *Source: CIDR*

	Week	10 2024	2023/2024 season	(Week 40 2023 - Week 10 2024)
HSE Health Region	Number	Rate/100,000 population	Number	Rate/100,000 population
Dublin and North East	113	9.5	3430	288.9
Dublin and Midlands	92	8.5	2684	249.1
Dublin and South East	54	5.6	2467	254.0
South West	24	3.2	1965	265.3
Mid West	33	8.0	798	193.2
West and North West	43	5.7	3018	397.3
Unknown	0		3	
Total	359	7.0	14365	279.0

Table 7: Number and rate/100,000 population of laboratory confirmed **RSV** notifications by HSE Health Region for week 10 2024 and the 2023/2024 season to date. *Source: CIDR*

HSE Health Region		Week 10 2024	2023/2024 season ((Week 40 2023 - Week 10 2024)
not nealth kegion	Number	Rate/100,000 population	Number	Rate/100,000 population
Dublin and North East	4	0.3	1492	125.7
Dublin and Midlands	1	0.1	1632	151.4
Dublin and South East	3	0.3	1138	117.2
South West	1	0.1	944	127.5
Mid West	0	0.0	633	153.2
West and North West	5	0.7	1839	242.1
Total	14	0.3	7678	149.1

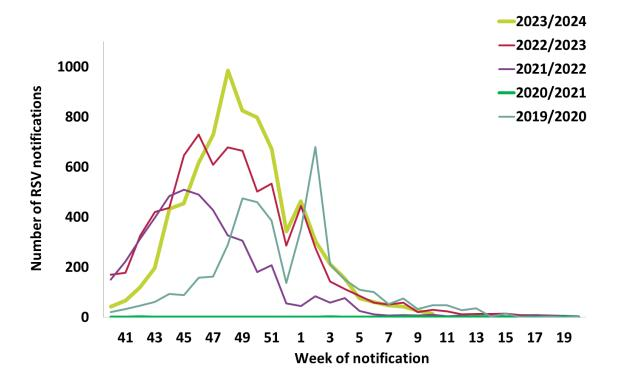


Figure 12: Number of laboratory confirmed **RSV** notifications to HPSC by week of notification, 2019/2020 to 2023/2024 seasons. *Source: Ireland's Computerised Infectious Disease Reporting System.*

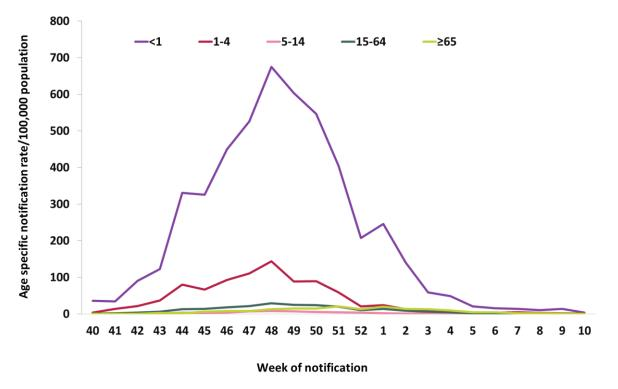


Figure 13: Age specific rates/100,000 population for laboratory confirmed **RSV** notifications to HPSC by week of notification for the 2023/2024 season. *Source: Ireland's Computerised Infectious Disease Reporting System.*

6. Hospitalisations

- During week 10 2024, the number of notified laboratory confirmed influenza hospital inpatients decreased to 92 (four A(H3), three A(H1)pdm09, 64 A (not subtyped) and 21 B), compared to 139 in week 9 2024. (Figure 15).
- During the 2023/2024 season to date, 3,575 laboratory confirmed influenza hospital inpatients were reported: 325 A(H3), 122 A(H1)pdm09, 2,896 A (not subtyped), 230 B and two A and B coinfections.
- During week 10 2024, the age specific influenza hospitalisation rates are low in all age groups (Figure 16). Of all hospitalisations in week 10, 35.9% (33/92) occurred in those aged 65 years and older (Table 8).
- RSV hospitalisations remained at low levels during week 10 2024, five laboratory confirmed RSV hospitalised cases were notified, compared to seven cases in week 8 2024 (Figure 17).
- 3,240 RSV hospitalisations were reported for the 2023/2024 season to date.
- The number of laboratory confirmed influenza and RSV notifications by patient type and week for the 2023/2024 season are reported in Tables 9 and 11.

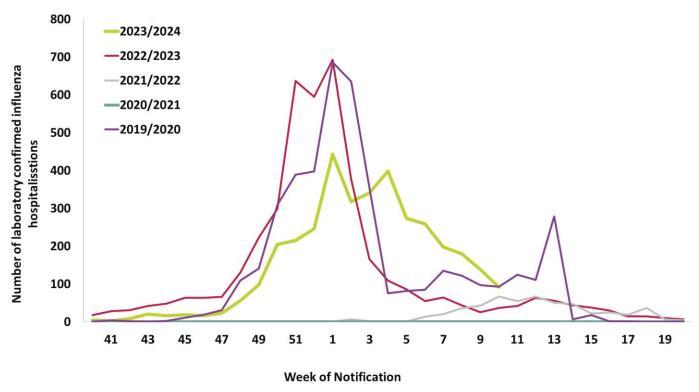


Figure 14: Number of notified **influenza** hospital inpatients, by week of notification and season, for the 2019/2020 to 2023/2024 seasons. *Source: Ireland's Computerised Infectious Disease Reporting System.*

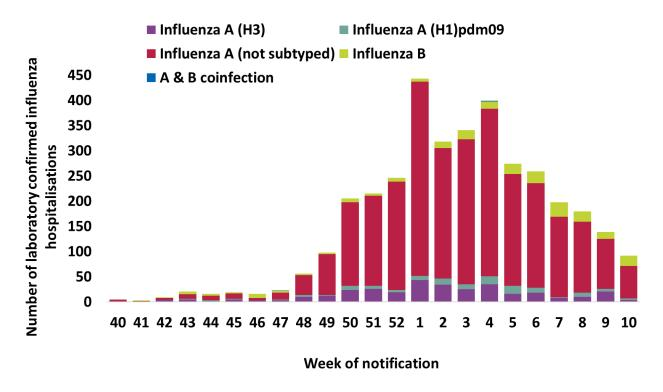


Figure 15: Number of notified laboratory confirmed **influenza** hospital inpatients by influenza type/subtype by week for the 2023/2024 season. *Source: Ireland's Computerised Infectious Disease Reporting System.*

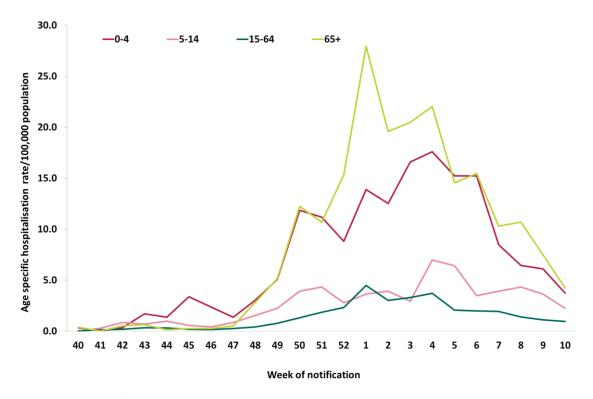


Figure 16: Age specific rates/100,000 population for laboratory confirmed **influenza** cases reported as **hospital inpatients** by week of notification for the 2023/2024 season. *Source: Ireland's Computerised Infectious Disease Reporting System.*

Table 8: Number, percentage and rate per 100,000 population of notified laboratory-confirmed **influenza hospitalised cases notified** in week 10 2024 and the 2023/2024 season (week 40 2023 onwards). *Source: Ireland's Computerised infectious Disease Reporting System*

Ago		Hospitalised (Week 1	0)	Seaso	on to date (Week 40 2023 -	Week 10 2024)
Age (years)	Number	% of all Hospitalisations	Rate/ 100,000 population	Number	% of all Hospitalisations	Rate/ 100,000 population
<1	3	3.3	5.2	108	3.0	186.9
1-4	8	8.7	3.4	390	10.9	164.1
5-14	16	17.4	2.2	439	12.3	61.2
15-24	6	6.5	0.9	143	4.0	22.2
25-34	5	5.4	0.8	202	5.7	32.2
35-44	8	8.7	1.0	226	6.3	28.4
45-54	6	6.5	0.8	181	5.1	25.4
55-64	7	7.6	1.2	307	8.6	52.9
≥65	33	35.9	4.3	1579	44.2	203.4
Total	92	100	1.8	3575	100	69.4

Table 9: Number of notified laboratory-confirmed **influenza** cases by patient type and week of notification 2023/2024 season (week 40 2023 onwards). *Source: Ireland's Computerised infectious Disease Reporting System*

				Patient Typ	е			
	GP Patient	ED patient	Hospital Inpatient	Hospital Day Patient	Hospital Outpatient	Other	Unknown	Total
Week 10	15	171	92	3	25	10	43	359
Week 9	59	235	139	4	29	14	86	566
Week 8	74	410	180	6	30	5	134	839
Week 7	91	407	198	9	57	30	130	922
Week 6	75	544	259	9	71	18	114	1090
Week 5	130	645	274	8	50	30	242	1379
Week 4	139	683	399	12	82	47	200	1562
Week 3	118	592	341	16	49	33	134	1283
Week 2	111	803	318	17	55	30	110	1444
Week 1	96	809	443	14	73	28	161	1624
Week 52	56	451	246	11	33	14	66	877
Week 51	66	535	215	7	53	13	75	964
Week 50	40	308	205	5	35	3	35	631
Week 49	11	136	98	1	17	7	13	283
Week 48	19	63	56	1	11	6	14	170
Week 47	9	39	23	1	9	2	7	90
Week 46	8	28	16	0	5	1	5	63
Week 45	9	26	19	0	6	4	2	66
Week 44	2	15	16	1	1	0	1	36
Week 43	8	16	21	0	0	0	1	46
Week 42	8	9	9	0	1	0	1	28
Week 41	6	15	3	1	2	0	2	29
Week 40	0	6	5	0	3	0	0	14
Total	1150	6946	3575	126	697	295	1533	14365

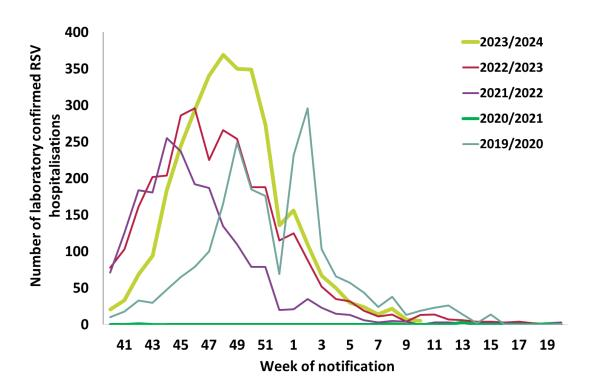


Figure 17: Number of notified **RSV** hospitalised cases notified, by week of notification and season, for the 2019/2020 to 2023/2024 seasons. *Source: Ireland's Computerised Infectious Disease Reporting System.*

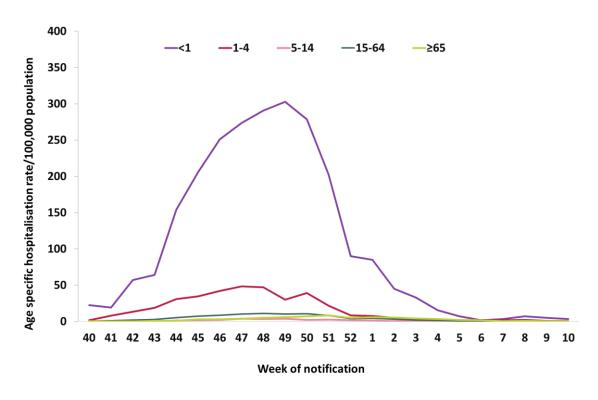


Figure 18: Age specific notification rates/100,000 population for laboratory confirmed **RSV** hospitalised cases notified by week of notification for the 2023/2024 season. *Source: Ireland's Computerised Infectious Disease Reporting System*

Table 10: Number, percentage and rate per100,000 population of notified laboratory-confirmed **RSV hospitalised cases notified** in week 10 2024 and the 2023/2024 season (week 40 2023 onwards). *Source: Ireland's Computerised infectious Disease Reporting System*

		Hospitalised (Week 10)		Seasor	n to date (Week 40 2023 - W	/eek 10 2024)
Age (years)	Number	% of all Hospitalisations	Rate/ 100,000 population	Number	% of all Hospitalisations	Rate/ 100,000 population
<1	2	40.0	3.5	1404	43.3	2429.2
1-4	1	20.0	0.4	883	27.3	371.6
5-14	0	.0	0.0	185	5.7	25.8
15-24	0	.0	0.0	28	0.9	4.3
25-34	0	.0	0.0	31	1.0	4.9
35-44	1	20.0	0.1	39	1.2	4.9
45-54	0	.0	0.0	49	1.5	6.9
55-64	0	.0	0.0	91	2.8	15.7
≥65	1	20.0	0.1	530	16.4	68.3
Total	5	100	0.1	3240	100	62.9

Table 11: Number of notified laboratory confirmed **RSV** cases by patient type and week of notification, 2023/2024 season (week 40 2023 onwards). *Source: Ireland's Computerised infectious Disease Reporting System*

				Patient *	Гуре			
	GP Patient	ED patient	Hospital Inpatient	Hospital Day Patient	Hospital Outpatient	Other	Unknown	Total
Week 10	0	6	5	0	1	0	2	14
Week 9	1	10	7	4	0	1	3	26
Week 8	4	8	22	0	0	0	8	42
Week 7	6	12	14	1	0	1	13	47
Week 6	7	17	24	1	3	0	8	60
Week 5	3	19	30	2	1	1	20	76
Week 4	16	55	50	3	7	6	18	155
Week 3	18	60	67	2	9	26	29	211
Week 2	14	115	109	7	10	12	36	303
Week 1	17	145	156	10	14	16	106	464
Week 52	7	137	136	7	5	17	34	343
Week 51	33	264	273	8	13	9	71	671
Week 50	33	326	349	6	33	12	39	798
Week 49	26	345	350	8	19	9	68	825
Week 48	20	487	369	11	15	11	72	985
Week 47	14	285	340	3	18	17	52	729
Week 46	7	260	294	8	8	1	37	615
Week 45	7	167	245	5	6	2	22	454
Week 44	6	216	183	3	12	3	10	433
Week 43	2	74	94	0	4	2	21	197
Week 42	2	32	69	2	1	6	8	120
Week 41	1	23	33	1	1	1	7	67
Week 40	1	15	21	1	2	0	3	43
Total	245	3078	3240	93	182	153	687	7678

7. Intensive Care Surveillance

The Intensive Care Society of Ireland (ICSI) and the HSE Critical Care Programme conducts enhanced surveillance (established during the 2009 pandemic), on all intensive care patients with laboratory confirmed influenza. HPSC processes and reports on this information on behalf of the regional Directors of Public Health/Medical Officers of Health.

- There was one laboratory confirmed influenza case (influenza A) admitted to intensive care unit (ICU) and notified to HPSC during week 10 2024.
- One-hundred and three influenza cases 101 influenza A (26 A(H3), 15 A(H1)pdm09 and 60 A (not subtyped)) and two influenza B ICU cases have been notified for the season to date (weeks 40 2023- 10 2024).

Table 12: Cumulative number and age specific rate per100,000 population of laboratory confirmed notified influenza hospitalised and intensive care cases, week 40 2023 – week 10 2024. *Source: Ireland's Computerised infectious Disease Reporting System*

Age-group		Hospitalised	А	dmitted to ICU
(years)	Number	Rate/100,000 population	Number	Rate/100,000 population
<1	108	186.9	4	6.9
1-4	390	164.1	4	1.7
5-14	439	61.2	7	1.0
15-24	143	22.2	3	0.5
25-34	202	32.2	4	0.6
35-44	226	36.0	5	0.6
45-54	181	25.4	14	2.0
55-64	307	52.9	18	3.1
≥65	1579	203.4	44	5.7
Total	3575	69.4	103	2.0

8. Mortality Surveillance

Influenza deaths include all deaths in notified influenza cases. HPSC receives daily mortality data from the General Register Office (GRO) on all deaths from all causes registered in Ireland. These data have been used to monitor excess all-cause and influenza and pneumonia mortality as part of the influenza surveillance system and the European Mortality Monitoring Project. Excess mortality analyses are corrected for reporting delays with the standardised EuroMOMO algorithm. Due to delays in death registrations in Ireland, excess mortality data included in this report are reported with a one-week lag time. These data are provisional due to the time delay in deaths' registration in Ireland. http://www.euromomo.eu/

- There were no deaths in notified influenza cases reported to HPSC during week 10 2024.
- For the season to date (weeks 40 2023 10 2024), 147 deaths in notified influenza cases (36 A(H3), 12 A(H1)pdm09 and 99 A (not-subtyped)).
- There was no excess all-cause mortality for the entire population reported for week 9 2024.

9. Outbreak Surveillance

In this surveillance report, ARI outbreaks refer to outbreaks of acute respiratory infection caused by pathogens other than influenza, SARS-CoV-2 or RSV. COVID-19 outbreaks are not included in this report; surveillance data on COVID-19 outbreaks are detailed on the HPSC website. https://www.hpsc.ie/a-z/respiratory/coronavirus/novelcoronavirus/casesinireland/

- During week 10 2024, six influenza A outbreaks (three in nursing homes (one influenza A(H3) and two influenza A(not subtyped)) and three in acute hospitals (influenza A(not subtyped)) were notified to HPSC (Tables 13 & 14).
- One ARI outbreak (associated with human metapneumovirus) in a nursing home was notified to HPSC during week 10 2024.
- There have been 276 ARI/influenza/RSV (excluding COVID-19) outbreaks notified to HPSC to date this season, comprising of 204 influenza outbreaks, 37 RSV outbreaks and 35 ARI outbreaks.

Table 13: Summary of influenza, RSV and ARI (influenza/RSV/SARS-CoV-2 negative) outbreaks by HSE Health Region during week 10 2024 and the 2023/2024 season (week 40 2023 – week 10 2024) *Source: CIDR*

HSE Health Region	Influenza		RSV		ARI		Total	
	Week 10	2023/2024	Week 10	2023/2024	Week 10	2023/2024	Week 10	2023/2024
Dublin and North East	1	33	0	7	1	18	2	58
Dublin and Midlands	4	32	0	12	0	0	4	44
Dubin and South East	1	41	0	3	0	7	1	51
South West	0	26	0	1	0	4	0	31
Mid West	0	8	0	3	0	0	0	11
West and North West	0	63	0	9	0	6	0	78
Unknown	0	1	0	2	0	0	0	3
Total	6	204	0	37	1	35	7	276

Table 14: Summary of influenza, RSV and ARI (influenza/RSV/SARS-CoV-2 negative) outbreaks by outbreak setting during week 10 2024 and the 2023/2024 season (week 40 2023 – week 10 2024). *Source: CIDR*

0.00	Influenza		RSV		ARI		Total	
Setting	Week 10	2023/2024	Week 10	2023/2024	Week 10	2023/2024	Week 10	2023/2024
Community hospital/Long-stay unit	0	17	0	2	0	3	0	22
Nursing Home	3	72	0	15	1	26	4	113
Hospital	3	64	0	10	0	0	3	74
Residential Institution	0	25	0	4	0	3	0	32
Childcare facility	0	2	0	2	0	0	0	4
Other settings	0	24	0	4	0	3	0	31
Total	6	204	0	37	1	35	7	276

10. International Summary

According to the <u>European Respiratory Virus Surveillance Summary</u>, in the WHO European region during week 9 2024 (including data up to 03/03/2024), influenza activity remains high but a decreasing trend was observed since week 5 2024; all three influenza virus types/subtypes - A(H1)pdm09, A(H3) and B - are co-circulating, with a dominance of A(H1)pdm09 viruses in most countries, and A(H3) also dominant or co-dominant in a small number of countries. During the 2023/2024 season, RSV activity began increasing around week 41, reaching a peak in week 50 and has been declining for the last 2 months. RSV continues to have the greatest impact among children aged 0–4 years.

As of 18th February 2024, WHO has reported that globally influenza detections decreased but detections remain elevated in parts of the temperate Northern Hemisphere. In the countries of North America, influenza detections remained elevated, but some indicators showed a decreasing trend. Influenza A(H1N1)pdm09 viruses predominated among the detections in the countries of North America. In East Asia, influenza activity continued to decrease overall. Influenza activity was at low levels in the Central American and Caribbean countries in sentinel surveillance with detections of predominantly influenza A(H1N1)pdm09 in the Caribbean followed by influenza A(H3N2) viruses, while influenza A(H1N1)pdm09 was predominant in Central America followed by B/Victoria lineage viruses. In tropical Africa, influenza detections remained low in most reporting countries with a few exceptions and influenza A(H3N2) viruses predominated.

See <u>ECDC</u> and <u>WHO</u> influenza surveillance reports for further information.

11. WHO recommendations on the composition of influenza virus vaccines

The WHO vaccine strain selection committee recommends that quadrivalent egg-based vaccines for use in the 2024/2025 northern hemisphere influenza season contain the following:

- an A/Victoria/4897/2022 (H1N1)pdm09-like virus;
- an A/Thailand/8/2022 (H3N2)-like virus; and
- a B/Austria/1359417/2021 (B/Victoria lineage)-like virus.

Recommended composition of influenza virus vaccines for use in the 2024-2025 northern hemisphere influenza season (who.int)

• Further information on influenza is available on the following websites:

European respiratory virus surveillance summary https://erviss.org/

Europe – ECDC http://ecdc.europa.eu/

UK Health Security Agency https://www.gov.uk/government/collections/weekly-national-flu-reports

United States CDC http://www.cdc.gov/flu/weekly/fluactivitysurv.htm
Public Health Agency of Canada http://www.phac-aspc.gc.ca/fluwatch/index-eng.php

- Influenza case definition in Ireland https://www.hpsc.ie/a-z/respiratory/influenza/casedefinitions/
- COVID-19 case definition in Ireland https://www.hpsc.ie/a-z/respiratory/coronavirus/novelcoronavirus/casedefinitions/
- Avian influenza overview May August 2020 https://www.ecdc.europa.eu/en/publications-data/avian-influenza-overview-may-august-2020
- Avian influenza: EU on alert for new outbreaks https://www.ecdc.europa.eu/en/news-events/avian-influenza-eu-alert-new-outbreaks
- Information on COVID-19 in Ireland is available on the HPSC website https://www.hpsc.ie/a-z/respiratory/coronavirus/novelcoronavirus/
- The WHO categorised COVID-19 as a pandemic on 11 March 2020. For more information about the situation in the WHO European Region visit:
 - WHO website: https://www.who.int/emergencies/diseases/novel-coronavirus-2019
 - o ECDC website: https://www.ecdc.europa.eu/en/novel-coronavirus-china

Further information on influenza in Ireland is available at www.hpsc.ie

Acknowledgements

This report was prepared by the HPSC influenza epidemiology team: Adele McKenna, Nancy Somi, Eva Kelly, Karen O'Reilly, Amy Griffin, Pamella Lima, Maureen O'Leary, Lisa Domegan and Joan O'Donnell. HPSC wishes to thank the sentinel GPs, the ICGP, NVRL, Departments of Public Health, ICSI and HSE-Healthlink for providing data for this report.